ISPOR 7th annual European congress Hamburg – 25 October 2004



Modeling Antipsychotic Treatment Patterns Evolution in Schizophrenia

Riou França L¹, Westerloppe J², Launois R^{1,3}

1: REES France, Paris, France, 2: BMS, Rueil-Malmaison, France, 3: Paris XII University, Paris, France

REES France (Health Economics Evaluation Network)

www.rees-france.com

Model Objectives

- French guidelines recommend the use of atypical antipsychotics as a first line treatment for new onset schizophrenia*.
- Typical antipsychotics cost less (generic forms available) but have more side effects (extrapyramidal symptoms).
- What is the economical burden of antipsychotic prescription for schizophrenia and how his it supposed to evolve?
 - * French Federation of Psychiatrics. Consensus conference, 23/24 January 2004.



METHODS

Data Sources: "EpiSurvey"

- Cross-sectional epidemiological survey;
- Representative sample of ambulatory schizophrenic patients;
- 177 psychiatrists surveyed:
 - 116 in private practice;
 - 61 in hospital consultations (out-patients).
- Two-level survey:
 - Patient registry: 2732 patients → Treatment patterns
 - Detailed survey: 1855 patients → Treatment switches




General Markov Model

- 6 classes of antipsychotics can be prescribed as the principal treatment;
- Patients can switch between these six treatments (or remain under their treatment);
- 6*6 = 36 transition probabilities;
- 3 one-year cycles simulated.

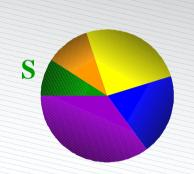


General Markov Model



Differing Prescription Patterns REES France

Ambulatory Schizophrenic patients



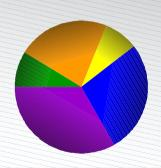
Private practice



Diagnosis < 1 year

Age < 42 in 2003

 $Age \ge 42 \text{ in } 2003$



Hospital out-patients





Legend

Standard, typical Depot, typical – Amisulpride **O**lanzapine Risperidone Clozapine

4 Markov Models

• Patients stratified according to age in 2003 and prescription settings (hospital/private practice).

Ambulatory Schizophrenic Patients Age < 42 in 2003

 $Age \ge 42 \text{ in } 2003$

Private practice

Hospital out-patients

Private practice

Hospital out-patients

- Differing transition probabilities.
- Every year, patients:
 - Enter the "Age < 42" models;
 - Leave the "Age ≥ 42 " models;
 - Total entry proportion = total exit proportion (stable prevalence in France).

Transition Probabilities Example

Private practice patients, Age < 42 in 2003

To From	St typical	Dp typical	Amis.	Cloz.	Risp.	Olan.
St typical	69.27%	5.36%	5.90%	0.00%	9.89%	9.58%
Dp typical	0.95%	90.81%	0.47%	0.78%	2.96%	4.03%
Amis.	0.36%	5.13%	75.84%	1.05%	7.54%	10.08%
Cloz.	2.82%	0.00%	0.00%	94.14%	0.00%	3.04%
Risp.	2.04%	4.45%	2.71%	0.90%	83.61%	6.29%
Olan.	2.14%	3.09%	2.97%	0.54%	6.35%	84.91%


85% of the patients with olanzapine as their principal treatment will remain under this treatment the next year (no switch).

Sensitivity Analysis

→ 50,000 samples of each distribution:

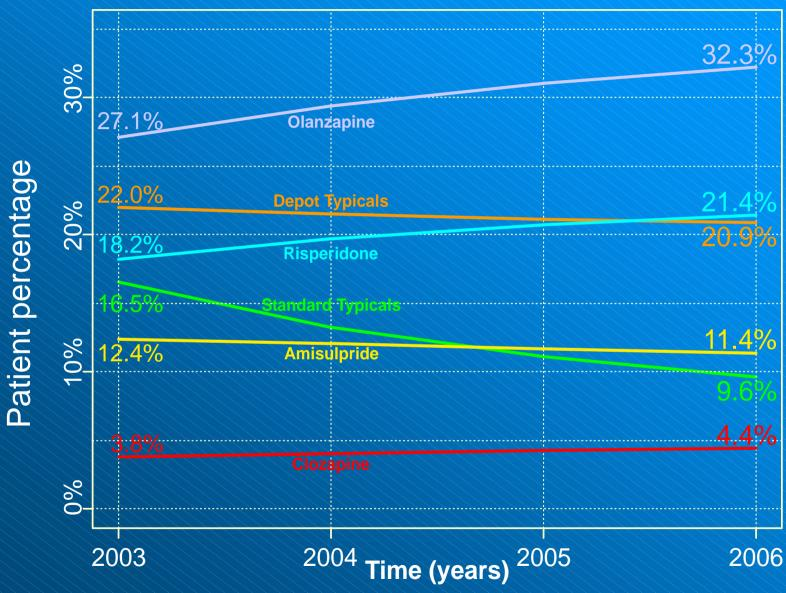
Variables	Distribution	Source	
Transition probabilities	Divioblet	Detailed survey	
Initial market shares	Dirichlet	Registry	
Age < 42 in 2003			
Private practice prescription	Beta		
New onset schizophrenia		Detailed survey	
Mean daily treatment costs	Normal		

→ Model recalculation for each sample vector.

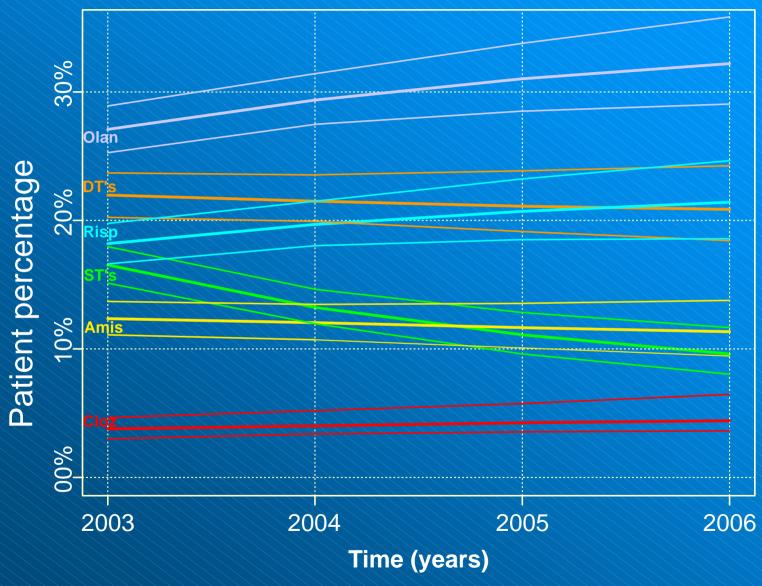


RESULTS

Simulation Results



Sensitivity Analysis





Antipsychotics Daily Treatment Cost

Weighted average DTC, ex-factory price

Year	DTC (€/day)	Estimated CI _{95%}
2003	2.25	[2.149 - 2.352]
2004	2.38	[2.281 - 2.496]
2005	2.47	[2.363 - 2.606]
2006	2.53	[2.413 - 2.689]

Cost of principal antipsychotic taken (cost of co-prescriptions not included).

- Budget increase from 2003 to 2006: +12.3%
- Estimated confidence interval: [8.3% 18.6%]



CONCLUSION

Schizophrenia treatment patterns are not stationary;

Simple Markov-based models can help understand the evolution of prescriptions;

Average daily treatment cost is expected to increase in the next years.